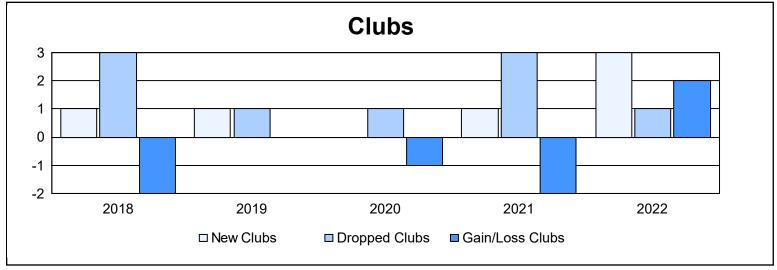
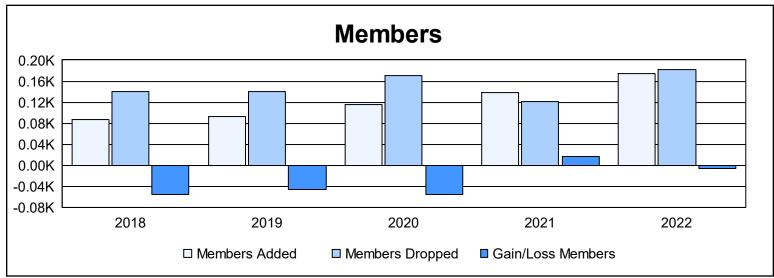
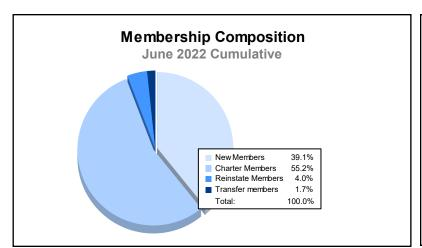
District D 5

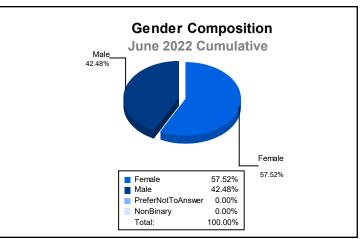
As of June 2022 Cumulative

Year	New Clubs	Dropped Clubs	Gain/ Loss Clubs	New Members	Charter Members	Reinstate Members	Transfer Members	Total Member Added	Total Members Dropped	Gain/ Loss Members
2017-2018	1	3	-2	55	23	5	3	86	141	-55
2018-2019	1	1	0	38	41	14	0	93	140	-47
2019-2020	0	1	-1	53	46	16	0	115	171	-56
2020-2021	1	3	-2	106	24	3	5	138	121	17
2021-2022	3	1	2	68	96	7	3	174	181	-7
Average	1	2	-1	64	46	9	2	121	151	-30









MBR0065 Page 2 of 2 11/17/2022 4:29:49PM